## **Portland House**



ROYAL WHARF







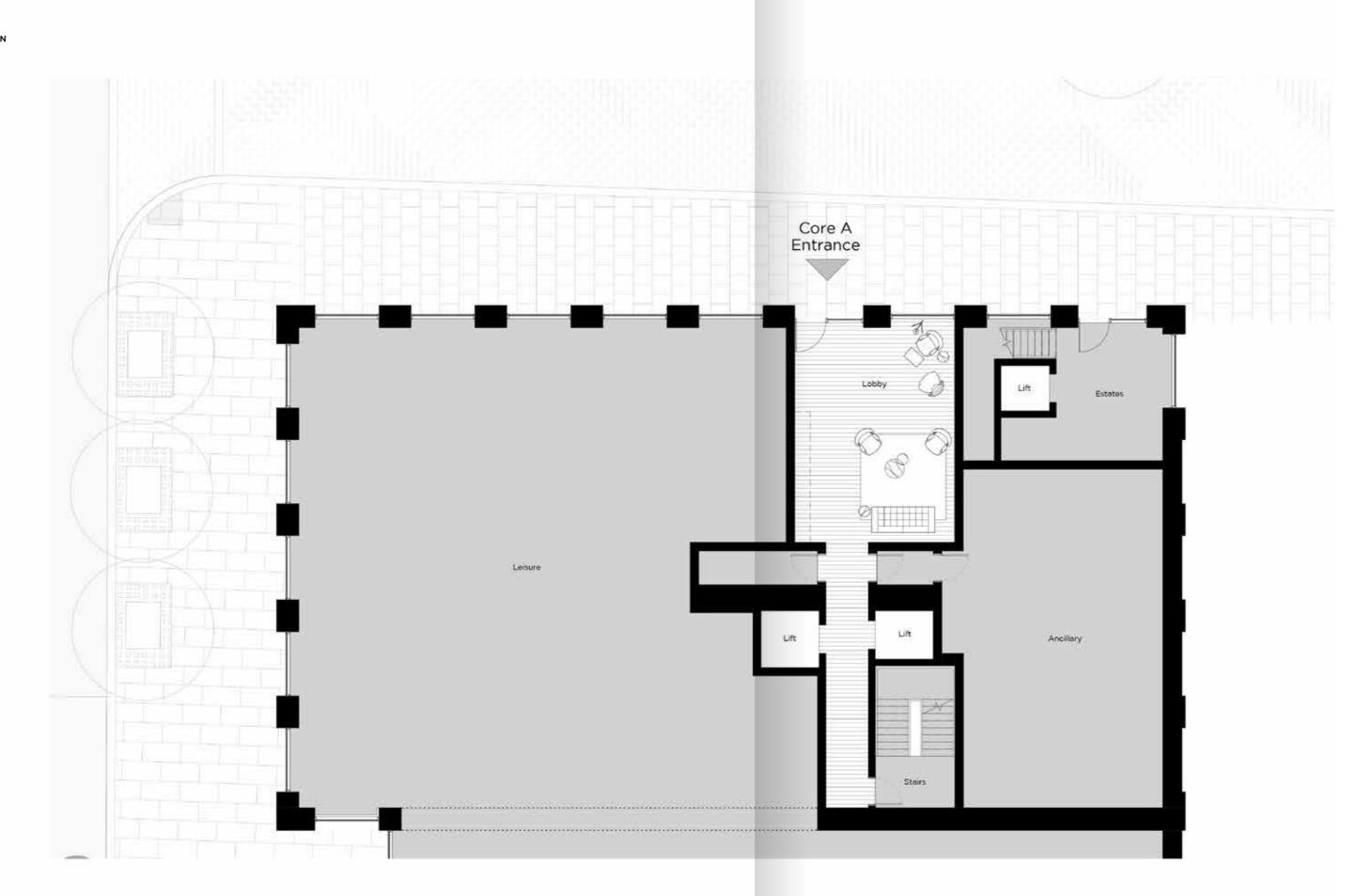



# ROYAL WHARF

LONDON

# **Portland House**









## ROYAL WHARF

LONDON

## **Portland House**

FLOOR CORE

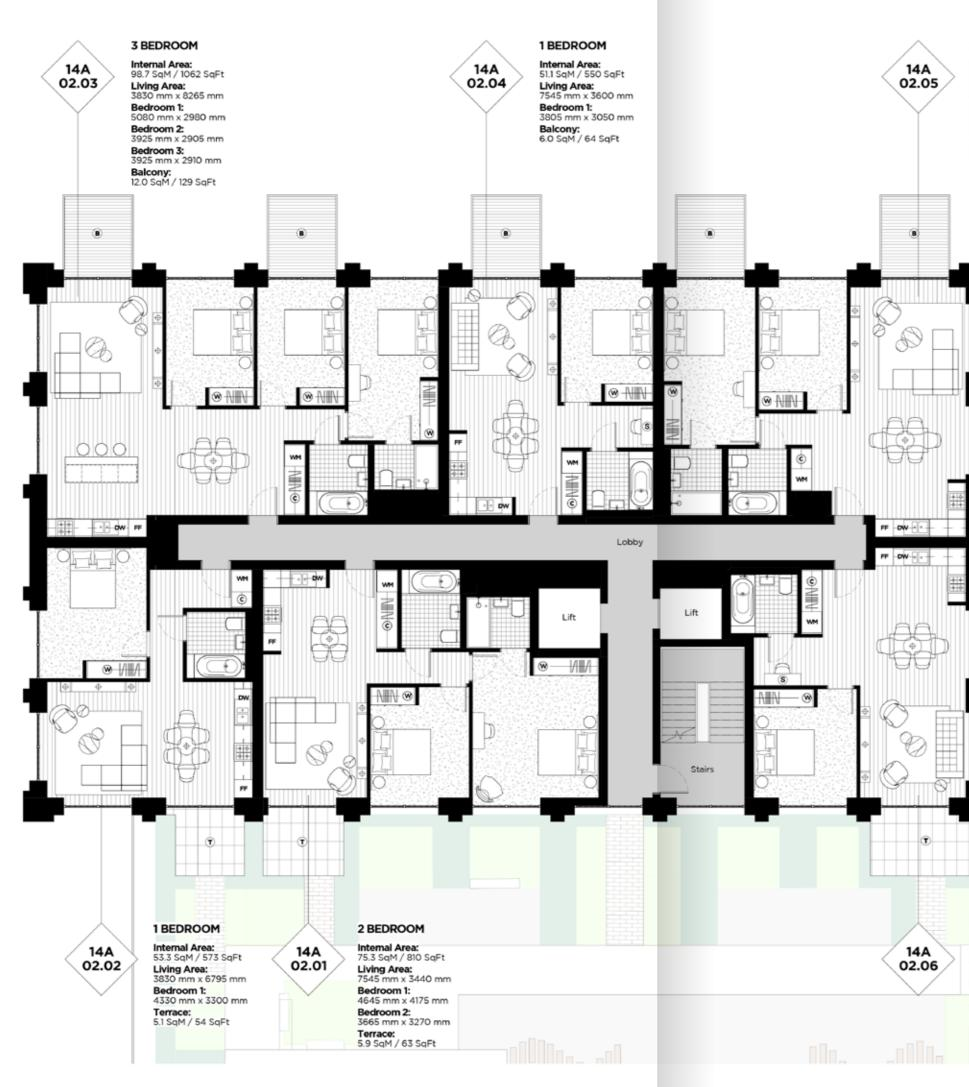
LEGEND C: Cupboard W: Wardrobe FF: Fridge Freezer WM: Washer / Dryer B: Balcony T: Terrace


NOTES



#### Disclaime

This brochure and the information contained in it does not form part of any contract, and while reasonable effort has been made to ensure accuracy, this cannot be guaranteed and no representation or warranty is made in that regard. Apartment designs and layouts are indicative only and may change. The specification as at the date this brochure was prepared, but may be subject to change in accordance with permitted variances under the apartments ale contracts. Dimensions shown in any text or plan are approximate sizes only and actual sizes may be different once constructed (although it is not anticipated that any apartments will be reduced by more than 5% in size). Computer generated images and photos are indicative only. All sales remain subject to 10 or refail tenants may ensure any protention only, and the final identity of the tenants may change. Furniture shown in Computer Generated Images and photo's is not included in sales. Royal Wharf is a marketing name only and will not necessarily form part of the approved postal address. Neither the agents nor any person in their emoloy has any authority to make or give any representation warranty or guarantee (whether written or oral) in respect of or in relation to the development (or any parts thereof). 2015 Royal Wharf





Internal Area: 76.4 SqM / 822 SqFt Living Area: 8265 mm x 3830 mm Bedroom 1: 5220 mm x 3035 mm Bedroom 2: 4070 mm x 2920 mm Balcony: 12.0 SqM / 129 SqFt



### **ROYAL WHARF**

### LONDON

## **Portland House**

FLOOR

CORE



LEGEND

C: Cupboard W: Wardrobe FF: Fridge Freezer WM: Washer / Dryer B: Balcony T: Terrace

NOTES



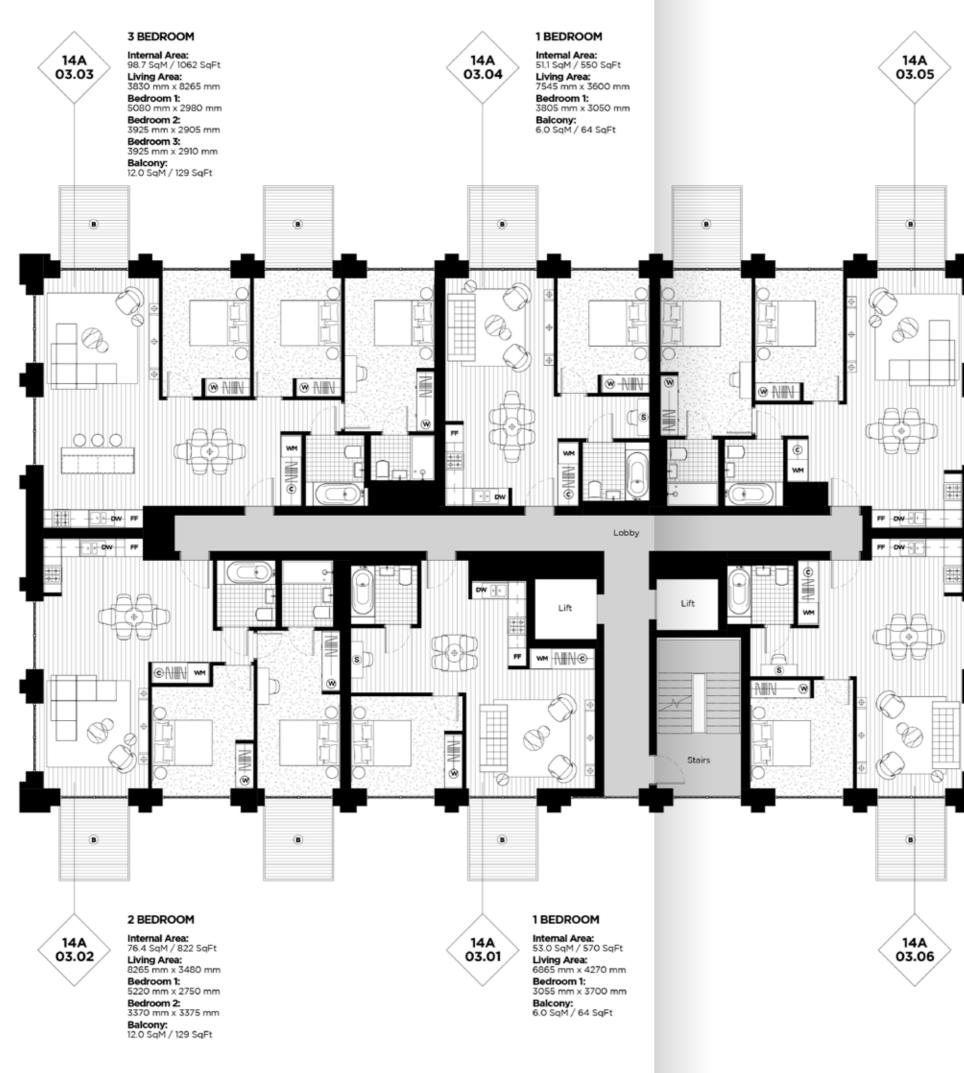
#### Disclaime


This brochure and the information contained in it does not form part of any contract, and while reasonable effort has been made to ensure accuracy, this cannot be guaranteed and no representation or warrenty is made in that regard. Apartment designs and layouts are indicative only and may change. The specification of the apartments is the anticipated specification as at the date this brochure was prepared, but may be subject to change in accordance with permitted variances under the apartment sale contracts. Dimensions shown in any text or plan are approximate sizes only and actual sizes may be different once constructed (although it is not anticipated that any apartments will be reduced by more than 5% in size). Computer generated images and photo's are indicative only. All sales remain subject to contract. All information regarding prospective commercial or retail tenants represents current intention only, and the final identity of the tenants may change. Furniture shown in Computer Generated Images and photo's is not included in sales. Royal Wharf is a marketing name only and will not necessarily form part of the approved postal address. Neither the agents nor any person in their employ has any authority to make or give any representation warranty or guarantee (whether written or oral) in respect of or in relation to the development (or any parts thereof).

www.royalwharf.com

### 1 BEDROOM

Internal Area: 56.3 SqM / 607 SqFt Living Area: 8265 mm x 3550 mm Bedroom 1: 3600 mm x 3365 mm Terrace: 7.1 SqM / 76 SqFt





Internal Area: 76.4 SqM / 822 SqFt Living Area: 8265 mm x 3830 mm Bedroom 1: 5220 mm x 3035 mm Bedroom 2: 4070 mm x 2920 mm Balcony: 12.0 SqM / 129 SqFt



### **ROYAL WHARF**

### LONDON

## **Portland House**

FLOOR

CORE



LEGEND C: Cupboard W: Wardrobe FF: Fridge Freezer WM: Washer / Dryer B: Balcony

T: Terrace

NOTES

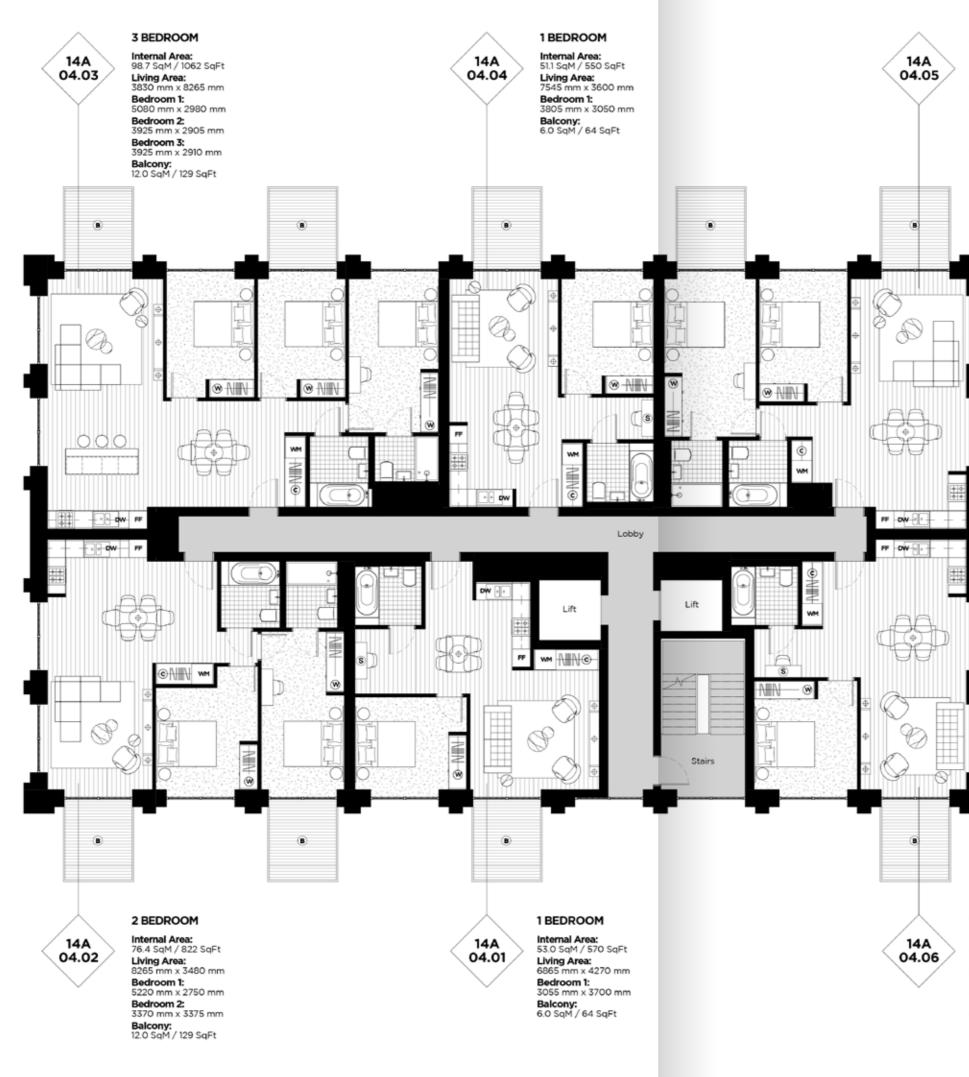



#### Disclaime

This brochure and the information contained in it does not form part of any contract, and while reasonable effort has been made to ensure accuracy, this cannot be guranteed and no representation or warrenty is made in that regard. Apartment designs and layouts are indicative only and may change. The specification of the apartments is the anticipated specification as at the date this brochure was prepared, but may be subject to change in accordance with permitted variances under the apartment sale contracts. Dimensions shown in any text or plan are approximate sizes only and actual sizes may be different once constructed (although it is not anticipated that any apartments will be reduced by more than 5% in size). Computer generated images and photo's are indicative only. All sales remain subject to contract. All information regarding prospective commercial or retail tenants represents current intention only, and the final identity of the tenants may change. Furniture shown in Computer Generated Images and photo's is not included in sales. Royal Wharf is a marketing name only and will not necessarily form part of the approved postal address. Neither the agents nor any person in their employ has any authority to make or give any representation warranty or guarantee (whether written or oral) in respect of or in relation to the development (or any parts thereof).

www.royalwharf.com

### 1 BEDROOM





Internal Area: 76.4 SqM / 822 SqFt Living Area: 8265 mm x 3830 mm Bedroom 1: 5220 mm x 3035 mm Bedroom 2: 4070 mm x 2920 mm Balcony: 12.0 SqM / 129 SqFt



### **ROYAL WHARF**

### LONDON

## **Portland House**

FLOOR

CORE



LEGEND

C: Cupboard W: Wardrobe FF: Fridge Freezer WM: Washer / Dryer B: Balcony T: Terrace

NOTES

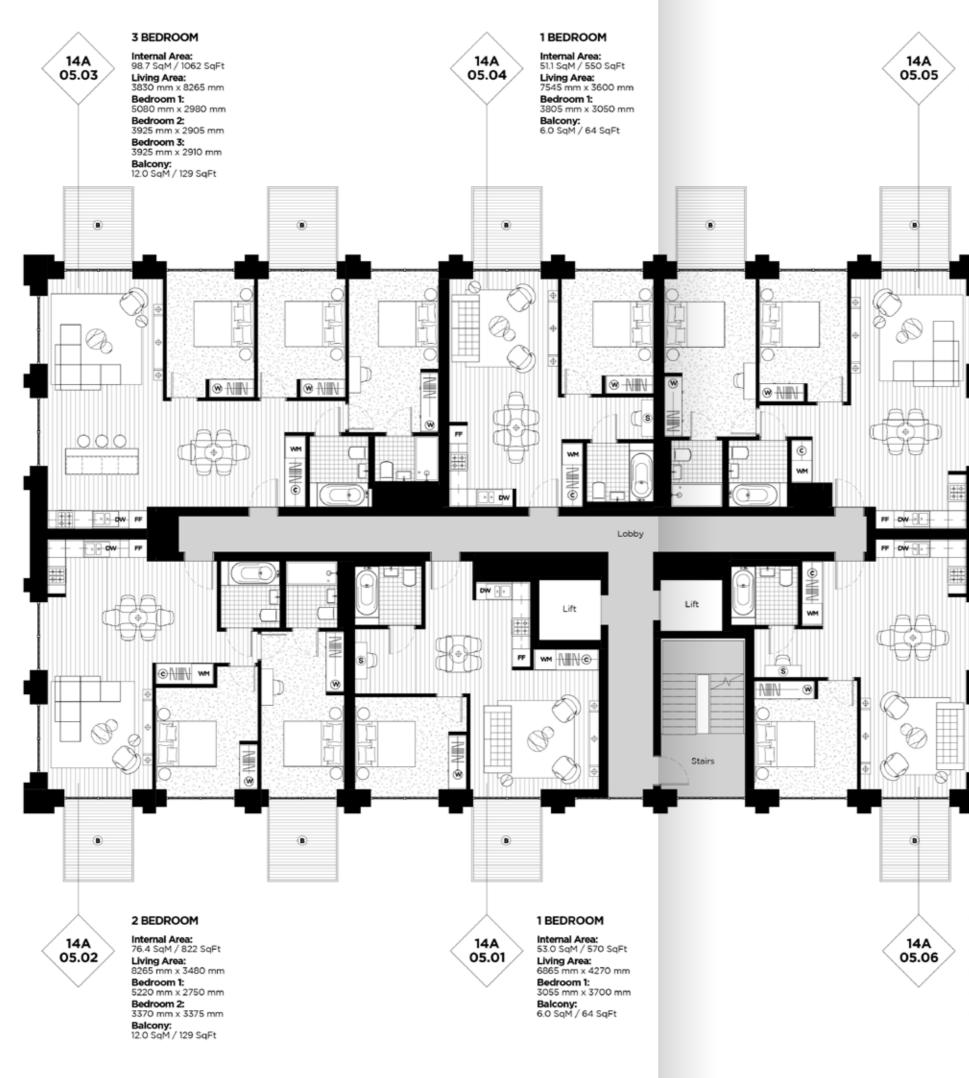



#### Disclaime

This brochure and the information contained in it does not form part of any contract, and while reasonable effort has been made to ensure accuracy, this cannot be guaranteed and no representation or warrenty is made in that regard. Apartment designs and layouts are indicative only and may change. The specification of the apartments is the anticipated specification as at the date this brochure was prepared, but may be subject to change in accordance with permitted variances under the apartment sale contracts. Dimensions shown in any text or plan are approximate sizes only and actual sizes may be different once constructed (although it is not anticipated that any apartments will be reduced by more than 5% in size). Computer generated images and photo's are indicative only. All sales remain subject to contract. All information regarding prospective commercial or retail tenants represents current intention only, and the final identity of the tenants may change. Furniture shown in Computer Generated Images and photo's is not included in sales. Royal Wharf is a marketing name only and will not necessarily form part of the approved postal address. Neither the agents nor any person in their employ has any authority to make or give any representation warranty or guarantee (whether written or oral) in respect of or in relation to the development (or any parts thereof).

www.royalwharf.com

### 1 BEDROOM





Internal Area: 76.4 SqM / 822 SqFt 
 76.4 sqm / 822 sqFt

 Living Area:

 8265 mm x 3830 mm

 Bedroom 1:

 5220 mm x 3035 mm

 Bedroom 2:

 4070 mm x 2920 mm
Balcony: 12.0 SqM / 129 SqFt



### **ROYAL WHARF**

### LONDON

## **Portland House**

FLOOR CORE



LEGEND

C: Cupboard W: Wardrobe FF: Fridge Freezer WM: Washer / Dryer B: Balcony T: Terrace

NOTES

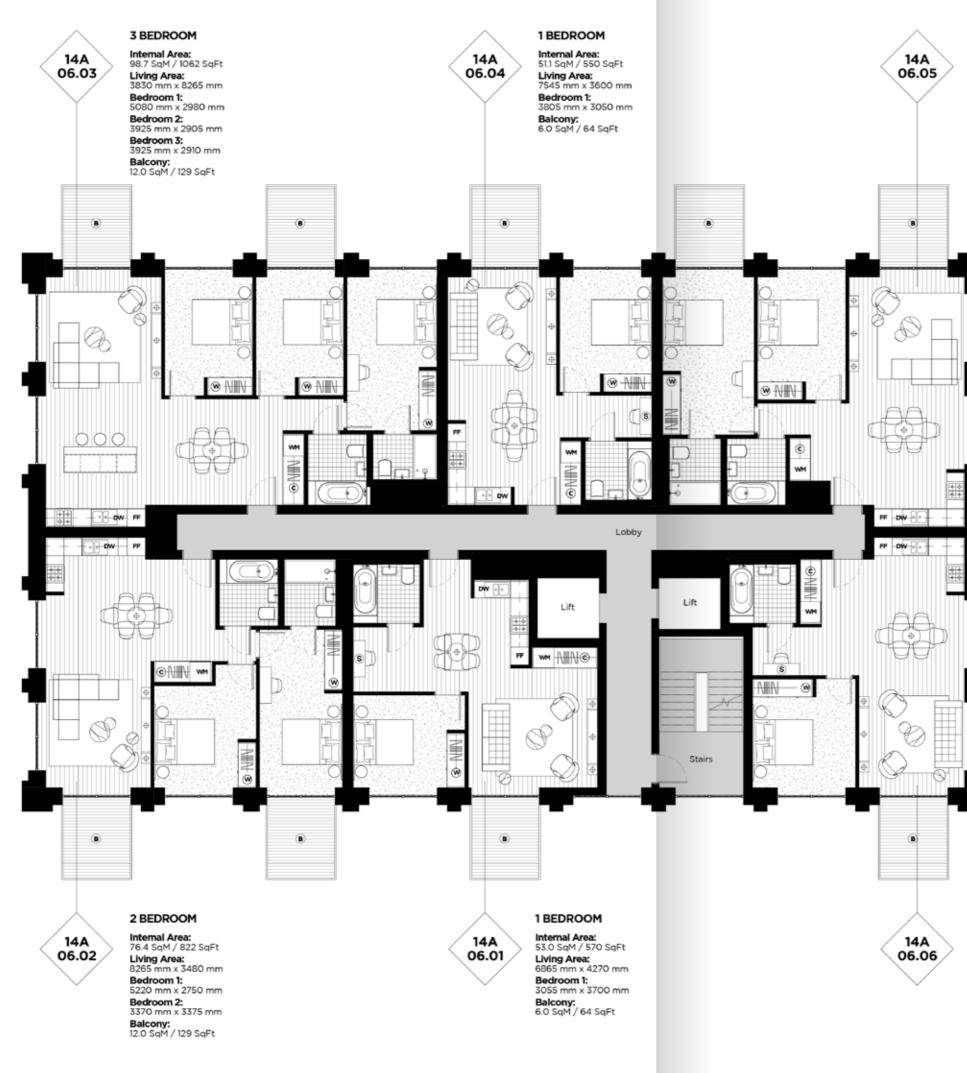



#### Disclaime

This brochu loy has any authority to make or give an opment (or any pa or in relation to the d © 2015 Royal Wharf

www.royalwharf.com

### 1 BEDROOM





Internal Area: 76.4 SqM / 822 SqFt Living Area: 8265 mm x 3830 mm Bedroom 1: 5220 mm x 3035 mm Bedroom 2: 4070 mm x 2920 mm Balcony: 12.0 SqM / 129 SqFt



### **ROYAL WHARF**

### LONDON

## **Portland House**

FLOOR

CORE



LEGEND

C: Cupboard W: Wardrobe FF: Fridge Freezer WM: Washer / Dryer B: Balcony T: Terrace

NOTES

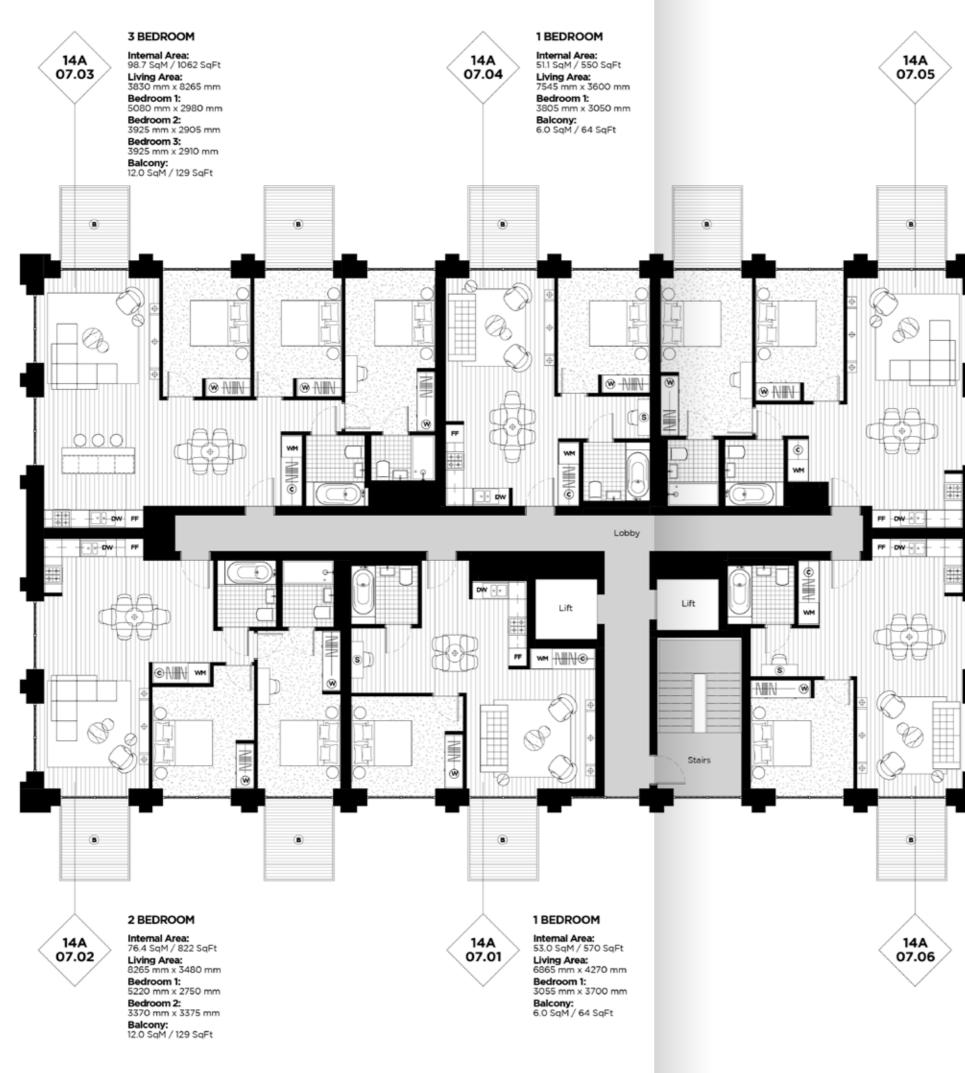



#### Disclaime

This brochure and the information contained in it does not form part of any contract, and while reasonable effort has been made to ensure accuracy, this cannot be guaranteed and no representation or warrenty is made in that regard. Apartment designs and layouts are indicative only and may change. The specification of the apartments is the anticipated specification as at the date this brochure was prepared, but may be subject to change in accordance with permitted variances under the apartment sale contracts. Dimensions shown in any text or plan are approximate sizes only and actual sizes may be different once constructed (although it is not anticipated that any apartments will be reduced by more than 5% in size). Computer generated images and photo's are indicative only. All sales remain subject to contract. All information regarding prospective commercial or retail tenants represents current intention only, and the final identity of the tenants may change. Furniture shown in Computer Generated Images and photo's is not included in sales. Royal Wharf is a marketing name only and will not necessarily form part of the approved postal address. Neither the agents nor any person in their employ has any authority to make or give any representation warranty or guarantee (whether written or oral) in respect of or in relation to the development (or any parts thereof).

www.royalwharf.com

### 1 BEDROOM





Internal Area: 76.4 SqM / 822 SqFt Living Area: 8265 mm x 3830 mm Bedroom 1: 5220 mm x 3035 mm Bedroom 2: 4070 mm x 2920 mm Balcony: 12.0 SqM / 129 SqFt



### **ROYAL WHARF**

### LONDON

### **Portland House**

FLOOR CORE

LEGEND C: Cupboard W: Wardrobe FF: Fridge Freezer WM: Washer / Dryer B: Balcony T: Terrace

NOTES



#### Disclaime

This brochure and the information contained in it does not form part of any contract, and while reasonable effort has been made to ensure accuracy, this cannot be guranteed and no representation or warrenty is made in that regard. Apartment designs and layouts are indicative only and may change. The specification of the apartments is the anticipated specification as at the date this brochure was prepared, but may be subject to change in accordance with permitted variances under the apartment sale contracts. Dimensions shown in any text or plan are approximate sizes only and actual sizes may be different once constructed (although it is not anticipated that any apartments will be reduced by more than 5% in size). Computer generated images and photo's are indicative only. All sales remain subject to contract. All information regarding prospective commercial or retail tenants represents current intention only, and the final identity of the tenants may change. Furniture shown in Computer Generated Images and photo's is not included in sales. Royal Wharf is a marketing name only and will not necessarily form part of the approved postal address. Neither the agents nor any person in their employ has any authority to make or give any representation warranty or guarantee (whether written or oral) in respect of or in relation to the development (or any parts thereof).

www.royalwharf.com

### 1 BEDROOM

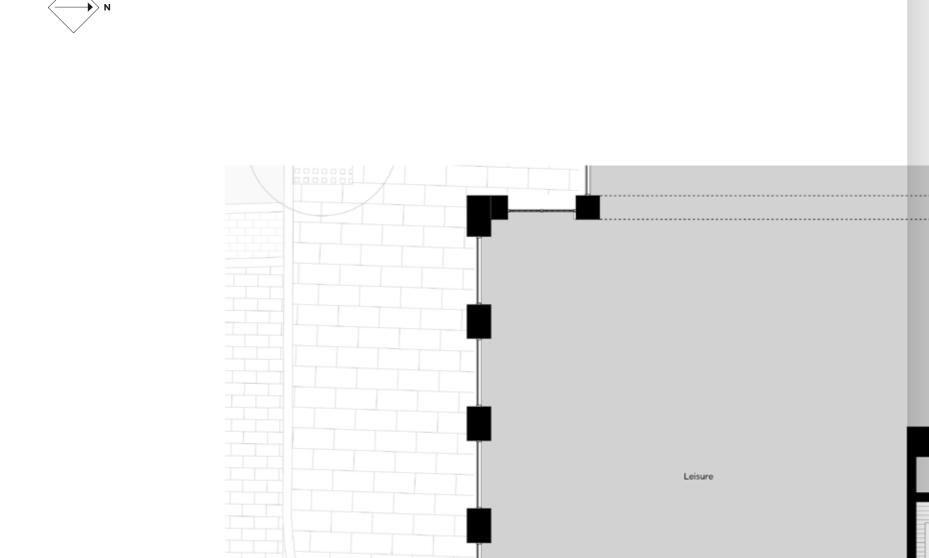


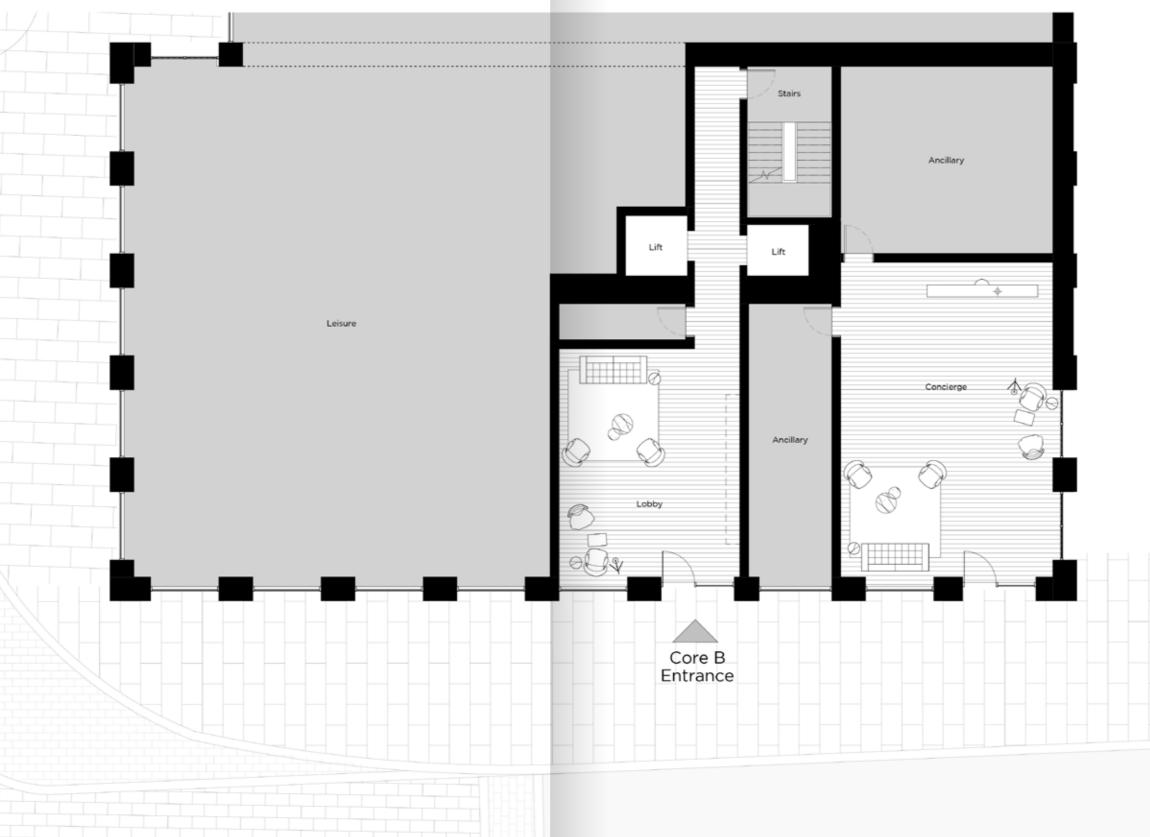
# ROYAL WHARF

LONDON

# **Portland House**







09 08 07 07 06 05 05 04 03 02 01 01 GF



### **ROYAL WHARF**

### LONDON

## **Portland House**

FLOOR

CORE

**GFB** 

**LEGEND** C: Cupboard W: Wardrobe

W: Wardrobe FF: Fridge Freezer WM: Washer / Dryer B: Balcony T: Terrace


NOTES

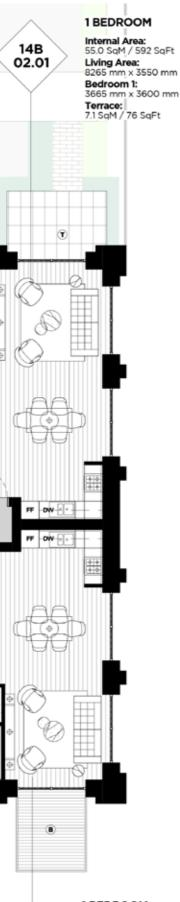


#### Disclaime

This brochure and the information contained in it does not form part of any contract, and while reasonable effort has been made to ensure accuracy, this cannot be guaranteed and no representation or warranty is made in that regard. Apartment designs and layouts are indicative only and may change. The specification as at the date this brochure was prepared, but may be subject to change in accordance with permitted variances under the apartments ale contracts. Dimensions shown in any text or plan are approximate sizes only and actual sizes may bed offerent none constructed (although it is not anticipated that any apartments will be reduced by more than 5% in size). Computer generated images and photos are indicative only. All sales remain subject to 10 or recalit tennots neare regarding prospintion only, and the final identity of the tennats may change. Furniture shown in Computer Generated Images and photo's is not included in sales. Royal Wharf is a marketing name only and will not necessarily form part of the approved postal address. Neither the agents nor any person in their emoloy has any authority to make or give any representation warranty or guarantee (whether written or oral) in respect of or in relation to the development (or any parts in thereof). 2015 Royal Wharf







14B

02.02

Internal Area: 54.1 SqM / 582 SqFt Living Area: 8265 mm x 3230 mm Bedroom I: 3060 mm x 3615 mm Balcony: 6.0 SqM / 64 SqFt



### **ROYAL WHARF**

LONDON

### **Portland House**

FLOOR

CORE

**02** B

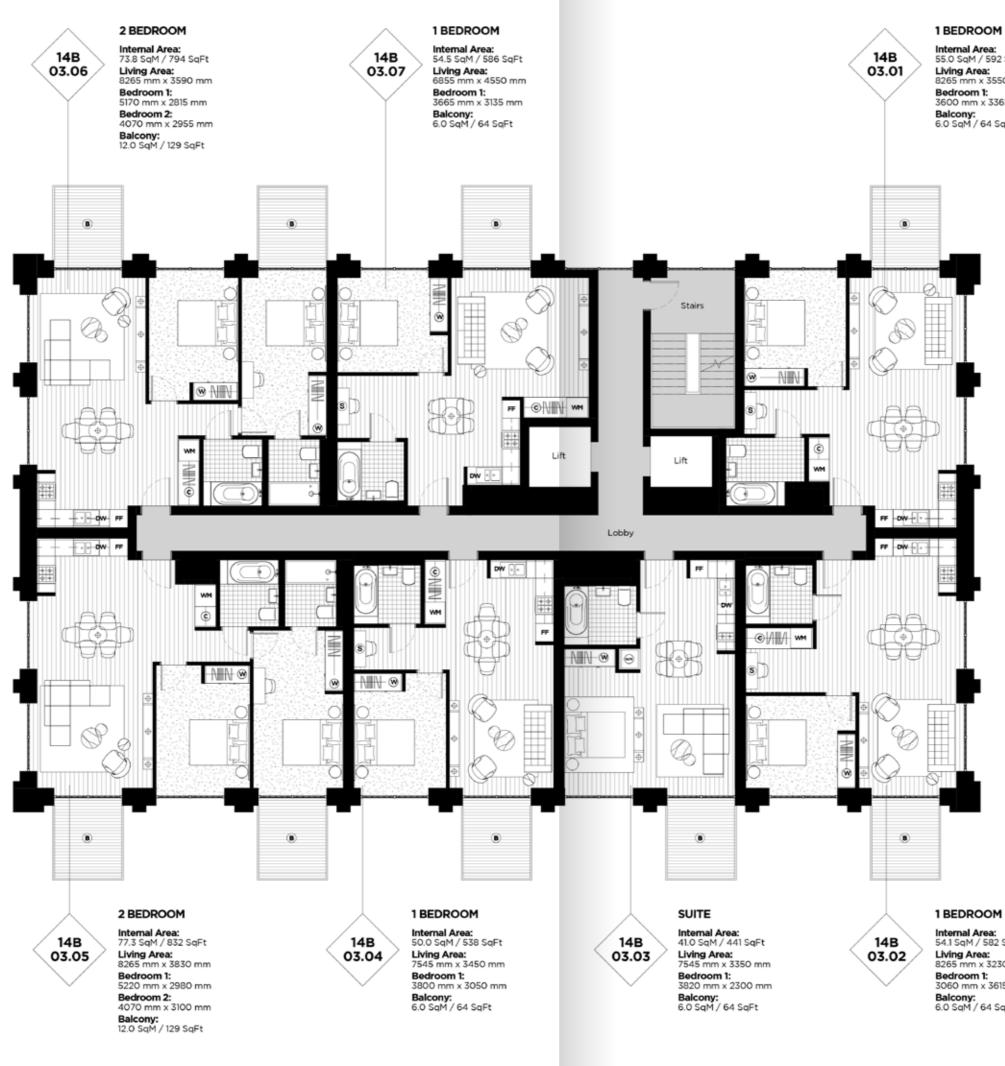
LEGEND C: Cupboard W: Wardrobe FF: Fridge Freezer WM: Washer / Dryer


B: Balcony T: Terrace

NOTES

### Disclaime

This brochure and the information contained in it does not form part of any contract, and while reasonable effort has been made to ensure accuracy, this cannot be guaranteed and no representation or warranty is made in that regard. Apartment designs and layouts are indicative only and may change. The specification as at the date this brochure was prepared, but may be subject to change in accordance with permitted variances under the apartments ale contracts. Dimensions shown in any text or plan are approximate sizes only and actual sizes may be different once constructed (although it is not anticotated that any apartments will be reduced by more than 5% in size). Computer generated images and photo are indicative only. Addiales remain commercial or retail tenants represents current intention only, and the final identity of the tenants may change. Furniture shown in Computer Generated Images and photo's is not included in sales. Royal Wharf is a marketing name only and will not necessarily form part of the approved postal address. Neither the agents nor any person in their emoloy has any authority to make or give any representation warranty or guarantee (whether written or oral) in respect of or in relation to the development (or any parts thereof). 2015 Royal Wharf





Internal Area: 55.0 SqM / 592 SqFt Living Area: 8265 mm x 3550 mm Bedroom 1: 3600 mm x 3365 mm Balcony: 6.0 SqM / 64 SqFt



### **ROYAL WHARF**

LONDON

### **Portland House**

FLOOR

CORE



LEGEND C: Cupboard W: Wardrobe FF: Fridge Freezer WM: Washer / Dryer B: Balcony T: Terrace

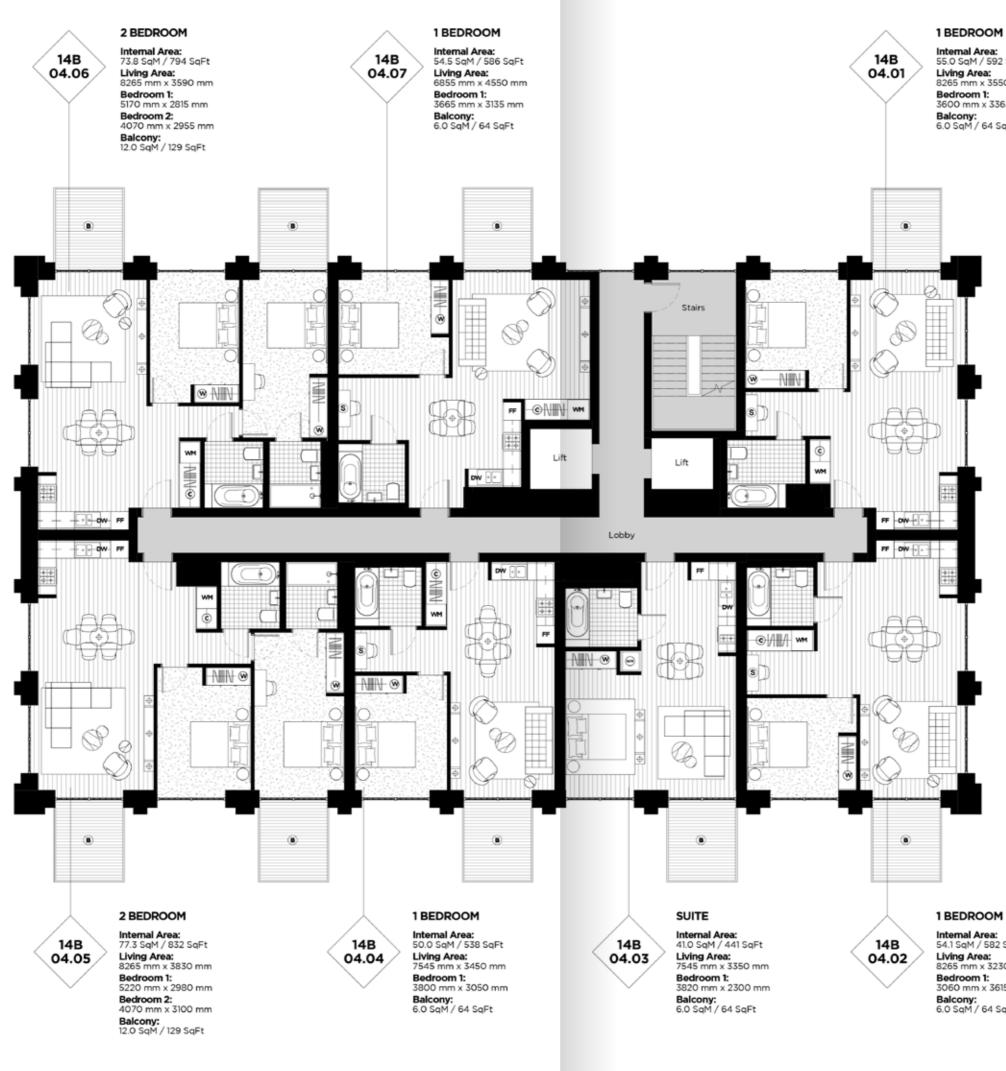
NOTES




#### Disclaime

This brochur form part of rt of any contract, and while reasonable eff ade to ensure accuracy, this cannot be guar loy has any authority to make or give any poment (or any par or in relation to the d © 2015 Royal Wharf

www.royalwharf.com





Internal Area: 55.0 SqM / 592 SqFt Living Area: 8265 mm x 3550 mm Bedroom 1: 3600 mm x 3365 mm Balcony: 6.0 SqM / 64 SqFt



### **ROYAL WHARF**

LONDON

### **Portland House**

FLOOR

CORE



LEGEND C: Cupboard W: Wardrobe FF: Fridge Freezer WM: Washer / Dryer B: Balcony T: Terrace

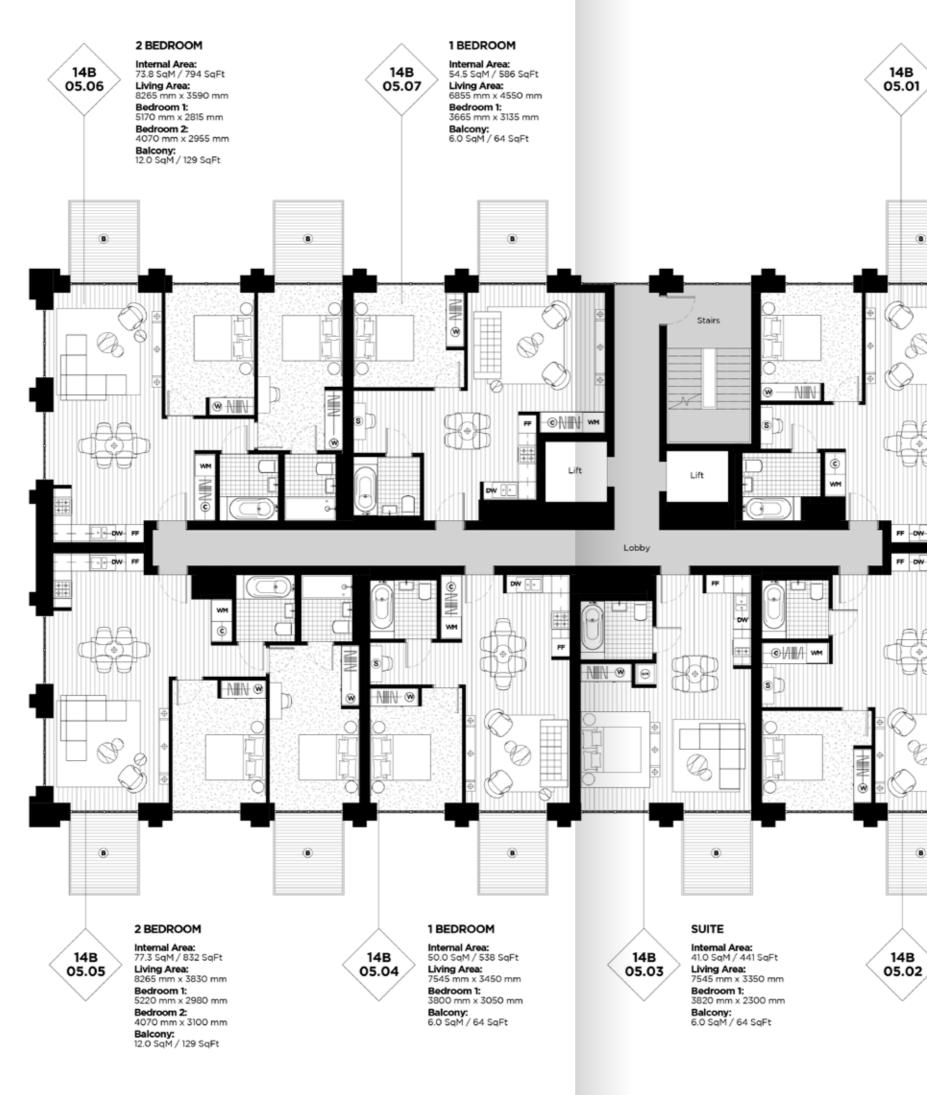
NOTES




#### Disclaime

This brochur form part of rt of any contract, and while reasonable eff ade to ensure accuracy, this cannot be guar loy has any authority to make or give any lopment (or any part or in relation to the d © 2015 Royal Wharf

www.royalwharf.com





(8)

B

FF OW

D

(8)

14B

Internal Area: 55.0 SqM / 592 SqFt Living Area: 8265 mm x 3550 mm Bedroom 1: 3600 mm x 3365 mm Balcony: 6.0 SqM / 64 SqFt



### **ROYAL WHARF**

LONDON

## **Portland House**

FLOOR CORE

**05** B

LEGEND C: Cupboard W: Wardrobe FF: Fridge Freezer WM: Washer / Dryer B: Balcony

T: Terrace

NOTES

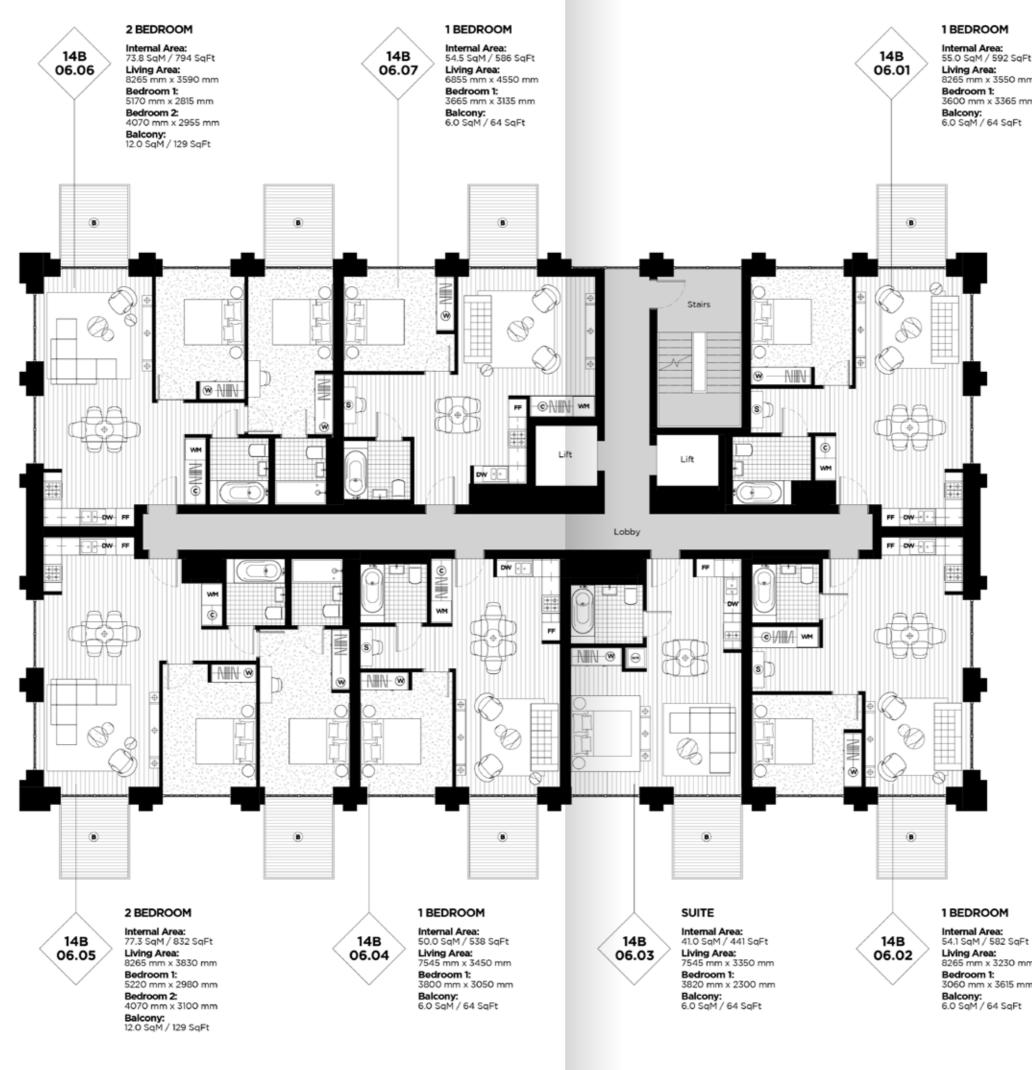



#### Disclaime

This brochur form part of rt of any contract, and while reasonable eff ade to ensure accuracy, this cannot be guar loy has any authority to make or give any poment (or any par or in relation to the d © 2015 Royal Wharf

www.royalwharf.com







Internal Area: 55.0 SqM / 592 SqFt Living Area: 8265 mm x 3550 mm Bedroom 1: 3600 mm x 3365 mm Balcony: 6.0 SqM / 64 SqFt



### **ROYAL WHARF**

LONDON

## **Portland House**

FLOOR

CORE



LEGEND C: Cupboard W: Wardrobe FF: Fridge Freezer WM: Washer / Dryer B: Balcony

T: Terrace

NOTES



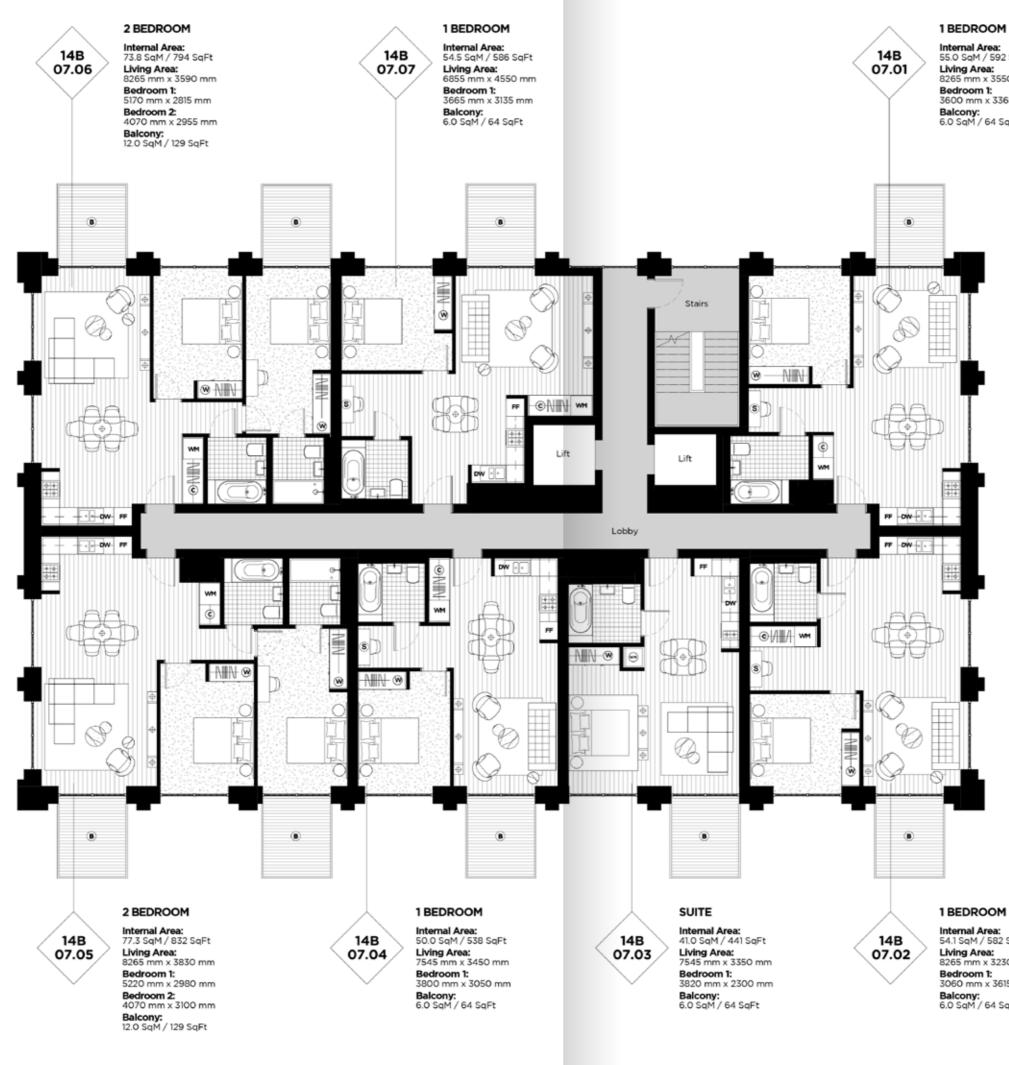
#### Disclaime


This brochur form part of rt of any contract, and while reasonable eff ade to ensure accuracy, this cannot be guar loy has any authority to make or give any poment (or any par or in relation to the d © 2015 Royal Wharf

www.royalwharf.com



Living Area: 8265 mm x 3230 mm Bedroom 1: 3060 mm x 3615 mm Balcony: 6.0 SqM / 64 SqFt





Internal Area: 55.0 SqM / 592 SqFt Living Area: 8265 mm x 3550 mm Bedroom 1: 3600 mm x 3365 mm Balcony: 6.0 SqM / 64 SqFt



### **ROYAL WHARF**

LONDON

## **Portland House**

FLOOR CORE

LEGEND C: Cupboard W: Wardrobe FF: Fridge Freezer WM: Washer / Dryer B: Balcony T: Terrace

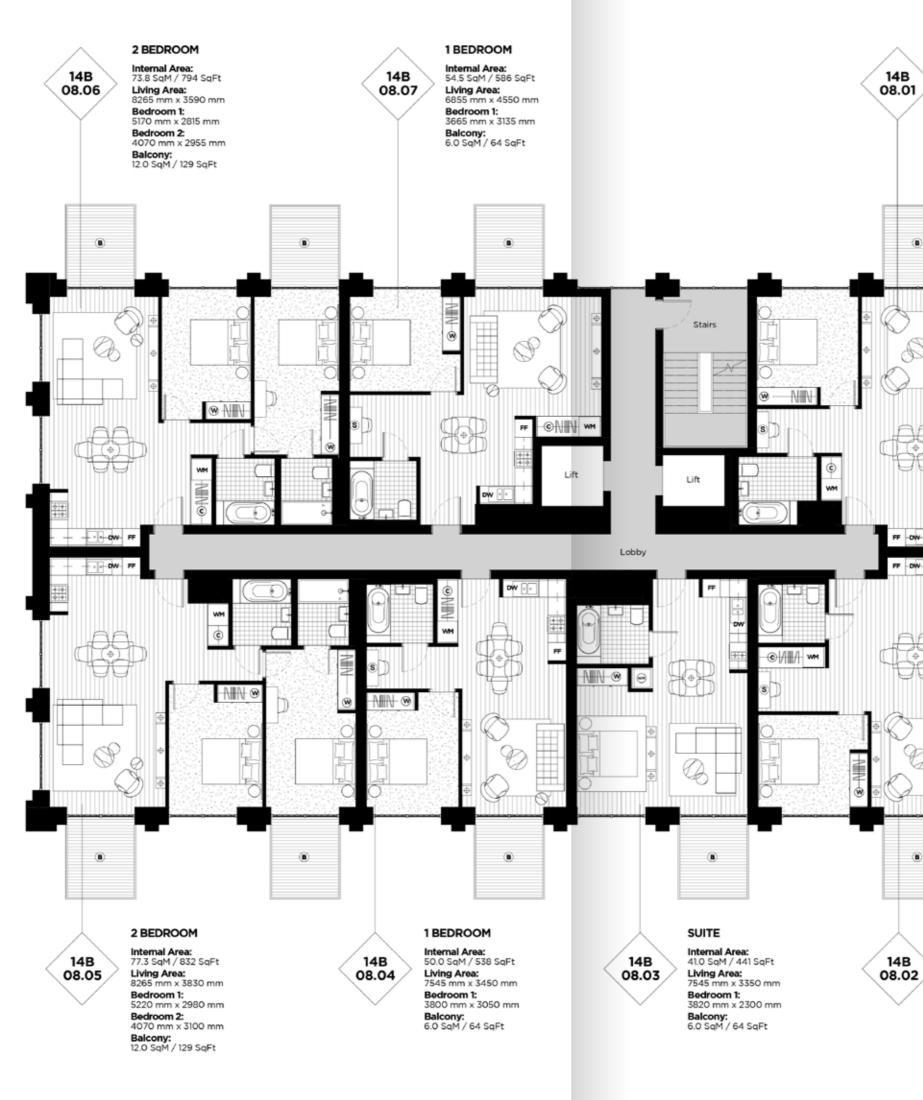
NOTES



#### Disclaime

This brochure and the information contained in it di form part of any contract, and while reasonable effor been made to ensure accuracy, this cannot be guar oloy has any authority to make or give any lopment (or any part or in relation to the d © 2015 Royal Wharf

www.royalwharf.com



_
09
08
07
06
05
04
03
02
01
GF

()

Ð

FF OW

Ľ

(8)

14B

Internal Area: 55.0 SqM / 592 SqFt Living Area: 8265 mm x 3550 mm Bedroom 1: 3600 mm x 3365 mm Balcony: 6.0 SqM / 64 SqFt



### **ROYAL WHARF**

LONDON

### **Portland House**

FLOOR

CORE



LEGEND C: Cupboard W: Wardrobe FF: Fridge Freezer WM: Washer / Dryer B: Balcony T: Terrace

NOTES

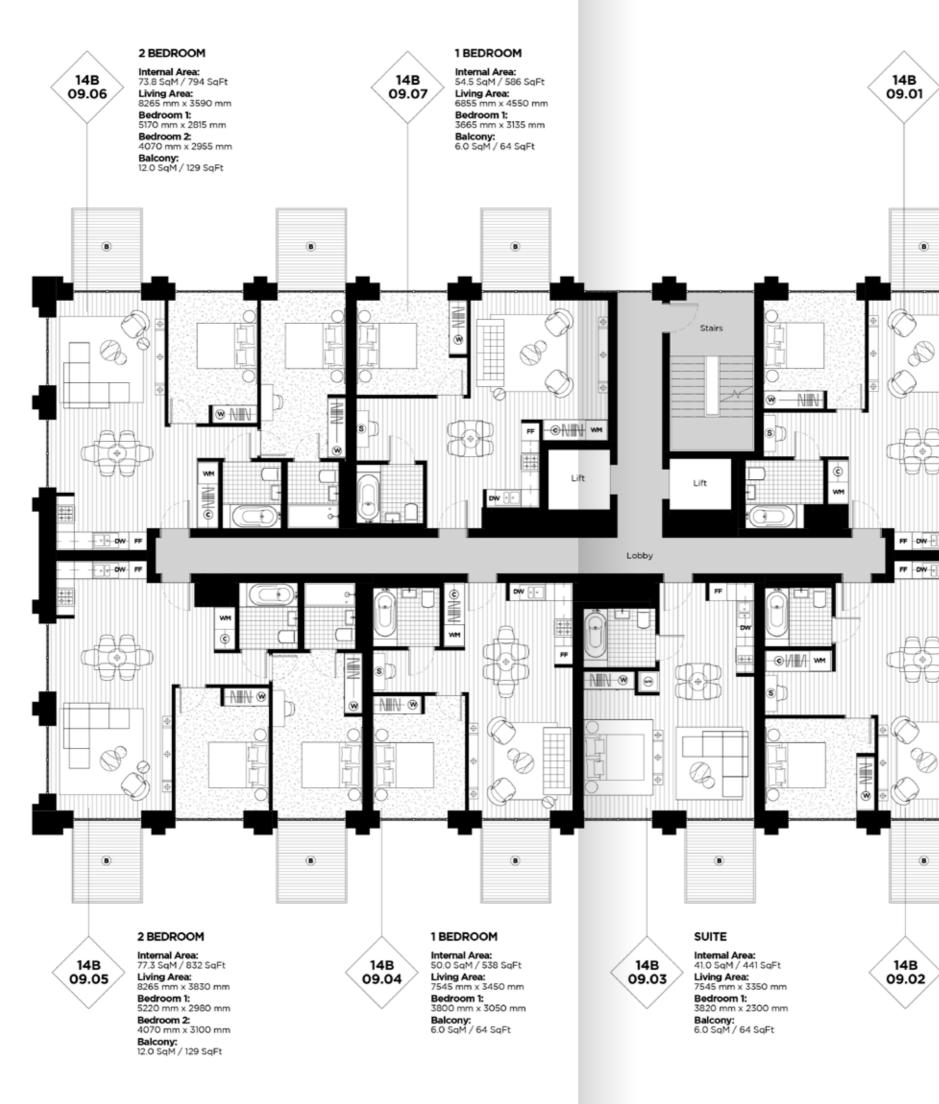


#### Disclaime

This brochure and the information contained in it du form part of any contract, and while reasonable effor been made to ensure accuracy, this cannot be guar oloy has any authority to make or give any or in relation to the d © 2015 Royal Wharf noment (or any parts

www.royalwharf.com





09
08
07
06
05
04
03
02
01
GF

(8)

D

C

⊛

1 BEDROOM

Internal Area: 54.1 SqM / 582 SqFt

Living Area: 8265 mm x 3230 mm Bedroom 1: 3060 mm x 3615 mm

Balcony: 6.0 SqM / 64 SqFt

Internal Area: 55.0 SqM / 592 SqFt **Living Area:** 8265 mm x 3550 mm **Bedroom 1:** 3600 mm x 3365 mm Balcony: 6.0 SqM / 64 SqFt



### **ROYAL WHARF**

LONDON

## **Portland House**

FLOOR

CORE

LEGEND C: Cupboard

W: Wardrobe FF: Fridge Freezer WM: Washer / Dryer B: Balcony T: Terrace

NOTES



#### Disclaime

This brochure and the information contained in it du form part of any contract, and while reasonable effor been made to ensure accuracy, this cannot be guar oloy has any authority to make or give any noment (or any parts or in relation to the d © 2015 Royal Wharf

# Specification

### \*\*\*\*

### Main structure

Reinforced concrete frame on reinforced concrete piled foundations.

### **Building envelope**

External wall with quality brick finish and pre-cast cladding.

### Floors

Reinforced concrete slab with appropriate floor finishes (see flooring).

### Roof

High performance membrane with bio roofs (subject to plot).

### Windows

Double glazed windows and doors including opening lights (subject to plot and apartment) with a durable finish.

#### Stairs

In-situ or pre-cast concrete stairs with steel balustrades in common areas.

### Walls

Party walls constructed from metal studwork finished on both sides with sound resistant plasterboard and acoustic insulation between, or structural concrete faced with plasterboard on both sides. Internal walls constructed from metal studwork or modern timber panels with plasterboard on each side and acoustic insulation where detailed.

### **Balconies**

Where applicable painted steel projecting balconies with painted steel vertical rails and handrails or Glass protection panels (subject to plot). Juliette balconies will be formed from either painted vertical steel bars or glass (subject to apartment). All projecting balconies have deck finish.

### Ceilings

Suspended flat plasterboard ceilings throughout.

#### Flooring

Engineered oak floor boarding to hall, living area and kitchen. Matt grey ceramic floor tiles to bathrooms, ensuites and shower rooms. Fitted carpets to bedrooms.

#### Decoration

All internal walls painted with warm white washable emulsion, skirting and door frames painted with warm white eggshell paint finishes.

#### Kitchens:

Composite stone worktops fitted with under-mounted stainless steel sink with contemporary deck mounted stainless steel taps. Feature tiled splash-backs. Integrated appliances, comprising combination stainless steel multifunction electric oven, touch control ceramic hob and integrated extractor hood, fridge freezer and dishwasher. Combined washing machine/ tumble dryer located in separate utility cupboard where appropriate. Fitted modular design kitchen units in high gloss finish.

#### Wardrobes

Integrated wardrobes fitted in all bedrooms (where shown on plans) with custom designed painted feature doors.

### Bathrooms

Fitted with white enamel bath with chrome finish mixer. Contemporary wall mounted shower and glass bath screen. White ceramic close coupled floor mounted WC. White ceramic wash basin, with chrome lever mixer tap. Bespoke wall mounted mirror finished cabinet in all bathrooms. Chrome finish heated towel rail. Ceramic tiles to bathroom with feature tiles to shower / bath area. Matt finish floor tiles.

#### **Shower Rooms**

Specification as bathroom but fitted with white shower tray, thermostatic wall mounted shower with glass shower screen.





### Kitchen

#### Oven

Product: Single electric fan-forced oven. Location: All apartment kitchens.

#### Hob

Product: Electric hob with stainless steel and black finish. Location: All apartment kitchens.

Integrated Dishwasher

Product: Fully integrated dishwasher. Location: All apartment kitchens.

### Integrated Fridge Freezer

Product: Fully integrated fridge freezer. Location: All apartment kitchens.

### Deck Mounted Kitchen Sink Mixer

Product: Contemporary style deck mounted sink mixer tap. Finish: Chrome finish. Location: Deck mounted to all apartment kitchen work tops.

### Kitchen Extractor

Product: Concealed extractor fan. Finish: Stainless steel. Location: All apartment kitchens.

### **Kitchen Sink**

Product: Stainless steel undermounted sink. Finish: Stainless steel. Location: All apartment kitchens.

### Washing Machine

Product: Washer Dryer. Location: All apartment utility cupboards.

# **Fixtures And Fittings**

\*\*\*\*











### Bathroom

### Deck Mounted Basin Mixer

Product: Contemporary style deck mounted taps. Finish: Polished chrome. Location: All apartment bathrooms.

### Bath Mixer

Product: Contemporary style bath mixes. Finish: Polished chrome. Location: 1, 2 and 3 bedroom apartment bathrooms.

### Wall Mounted Shower Set

Product: Contemporary style shower set. Finish: Polished chrome. Location: All apartment bathrooms.

### Heated Towel Rail

Product: Contemporary style heated ladder towel rail. Finish: Polished chrome. Location: All apartment bathrooms.

### WC

Product: Close coupled floor mounted WC. Finish: Glazed sanitary glaze porcelain. Location: All apartment bathrooms.

### Washbasin

Product: Wall hung white ceramic washbasin. Finish: Glazed white. Location: All apartment bathrooms.

### **Integrated Bath**

Product name: Built in bath. Finish: White. Location: 1, 2 and 3 bedroom bathroom apartments.

### Shower Tray

Product name: High Quality solid cast or acrylic shower tray. Location: All ensuite and suite shower rooms.

### Wall Mounted Cabinet

Product: Bespoke mirrored wall mounted cabinet. Finish: Mirrored. Location: All apartment bathrooms.

### **Heating and Hot Water Apartments**

Metered system provides heating and hot water from the development's central plant. Centralised wet heating system throughout.

### Electrics

Energy efficient lighting in kitchen, hall, bathroom, shower room and ensuite, where appropriate. Switch plates and sockets in accordance with IEE regulations. TV / FM and telephone points for broadband internet access in living room and master bedroom; communal satellite dish with connection points in living room and master bedroom. (Purchasers are responsible for their own connections and related charges for cost of services). Smoke / heat detectors fitted as standard.

### **Management and Security**

Management and security services located in the central estate management office. Video entry phone system connected to main entrance door. External CCTV system provided.

### Parking

Limited car parking at extra cost and subject to availability.

### Elevators

Elevators serve all floors.

#### External

Ground-level areas laid out and finished with a combination of architect-designed hard and soft landscaping with feature lighting.







